

Ilpo Tikkanen

Evolving EFI faces expanding challenges





23 Member countries





Associate and Affiliate Members of EFI

- 125 member organisations
- in 37 countries.



23

EFI Board 2010-2011

- J. Bo Larsen, chairman (Denmark)
- Jim Lynch (UK)
- Miroslav Benko (Croatia)
- Liisa Saarenmaa (Finland)
- Harald Mauser (Austria)
- José Antonio Bonet Lledós (Spain)
- Jean-Marc Guehl, France
- Michael Köhl, Germany



The Board at their spring 2011 meeting: from the left: J. Bo Larsen, Jean-Marc Guehl, Harald Mauser, Liisa Saarenmaa, Miroslav Benko, Jim Lynch and José Antonio Bonet Lledós.



Personnel – The Most Important Resource

Personnel:

In 2010 107 staff members from 24 different countries worked at the Headquarters and Regional Offices, thus contributing a total of 69 person-years to the institute's activities.



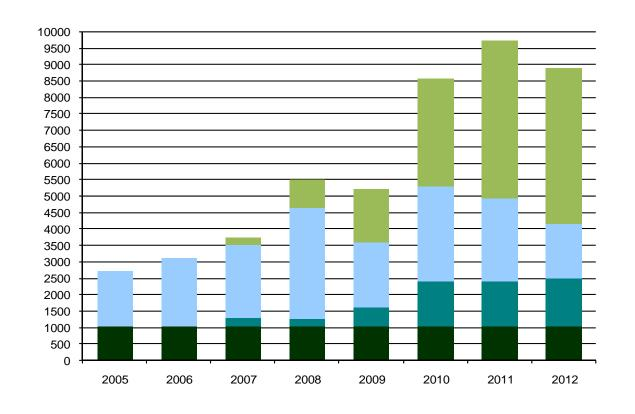
<u>Director:</u> Risto Päivinen (10/2000–)





EFI Funding in Years 2005 – 2012

(actuals 2005 – 2009, estimate 2010 - 2012, in 1000 €)

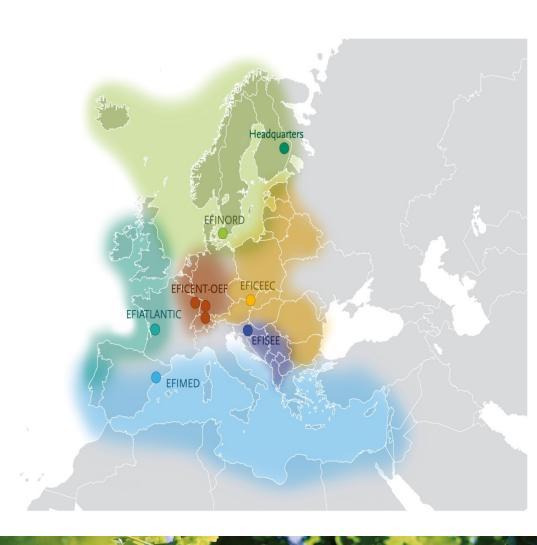


- FLEGT facility funding
- External project funding
- RO core funding
- **■** Finnish Government Grant

Total Budget in 2010 8,6 Mill EUR

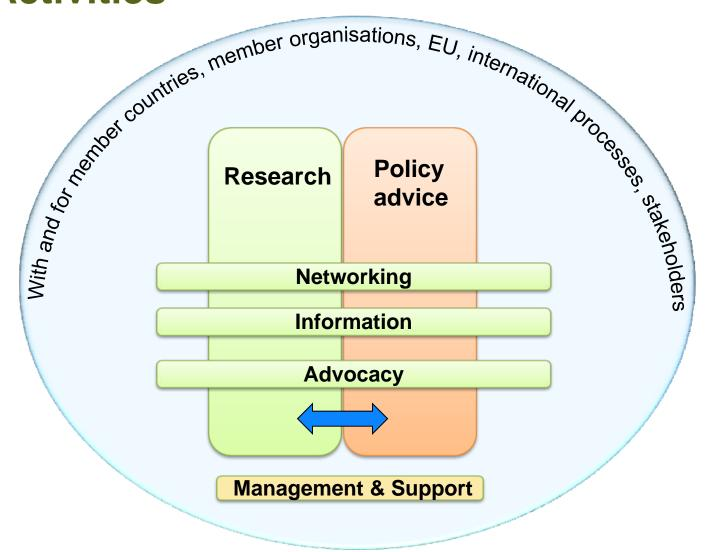
Regional Offices

- strengthen EFI network,
- activities consistent with the EFI Strategy,
- integral part of the Institute,
- EFIMED, EFICENT-OEF, EFIATLANTIC, EFINORD and EFICEEC
- EFISEE to be launched.





Activities





EFI has three Research Units co-ordinated at the Headquarters:

- Sustainability and Climate Change
- Policy and Governance
- Foresight and Information

App. 40 research projects and development projects/actions yearly.

Research is also carried out at EFI Regional Offices and at EFI Project Centre in various locations in Europe.

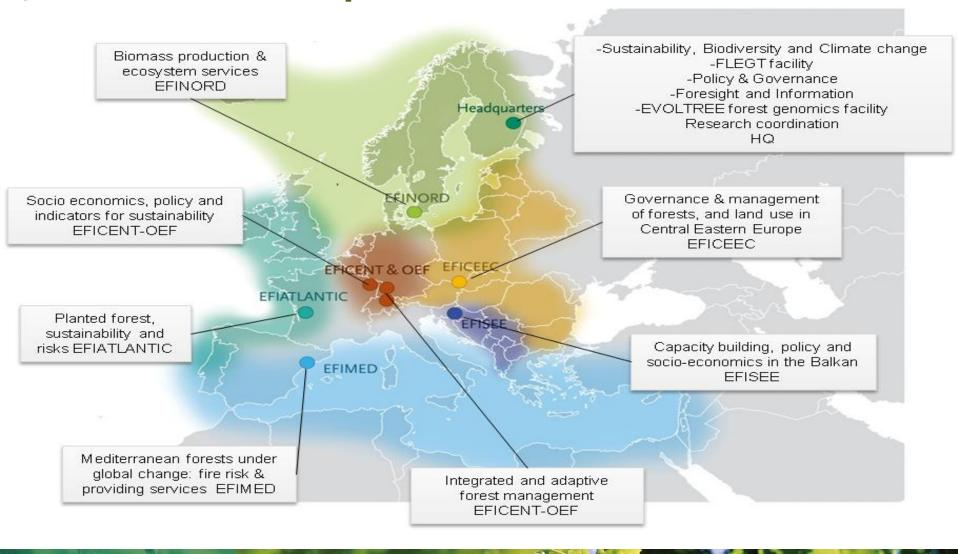








Research: topical areas



Advocacy

 EFI represents forest research community in common projects with partners, committees and international policy processes.

 EFI expresses the 'voice of the forest science community' by providing

Statements

Discussion papers, policy briefs

- Policy relevant events
- Science-policy dialogue



Forest Law Enforcement, Governance and Trade

Policy Advice

- support for policy makers
- global issues with European relevance such as FLEGT
- target groups: policy makers, institutions in the EFI Member Countries, other countries and the EU.









EFI's future role in policy advice

- Key pillar in EFI strategy expressed also in the new <u>vision and</u> mission.
- FLEGT and REDD ongoing
- New ideas, to be elaborated
 - Bioenergy Facility
 - Sustainability Facility
 - Fire-Land-Water facility?
- Forest Europe LU moves to Madrid in 2012

 EFI supports LBI negs together with LU, UNEP, UNECE, FAO
- Think Tank in Brussels



Policy advocacy and advice:

- © EFI's contribution to and involvement in Forest Europe's
- two track approach:
- EFI invited to service the negotiation process towards Legally Binding Agreement on all forests in Europe, with equal footing to form the Secretariat with FAO, UNECE, UNEP and LU Madrid, by request of the Ministers;
- EFI invited to contribute, with FAO and UNECE, to the Work Programme of Forest Europe voluntary process for 2012-2014



Policy Advice Office

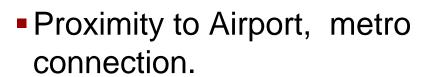
To be established in Barcelona this summer


- Solution needed for growing FLEGT- REDD staff
- Also other policy advice activities will gradually be launched and located there in the future



EFI office at Sant Pau

- Sant Leopold Pavilion will be rehabilitated for EFI: 3,7 M€
 - Due ready by 2013
- Interim office available at Sant Pau immediately, EFI will require from Spain up front:
 - IT and VC facilities
 - Other necessary interim services







EFI provides:

- a platform,
- an effective infrastructure and
- networking services to its Associate Members and the forest research community as whole.







- Science-based information available and accessible for different target groups
- Web-based products
 - EuroForest Portal
- Printed means
 - EFI publication series
- EFI events



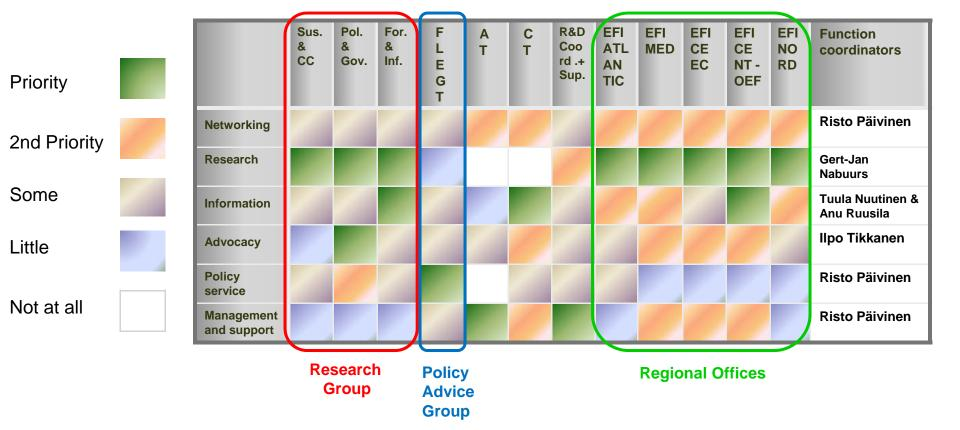
EUROFOREST portal http://forestportal.efi.int



19



D. Orientation by Units and Groups



20



EFI integration

- Geographic EFI Evaluation panel identified the risk of fragmentation. Opening new offices not seen as a strategic move at this moment.
- Thematic Bringing policy advice and research together as topics is seen necessary in the long run.
- At personal level Sharing physical space by both policy experts and researchers increases mutual understanding and coherence, creates synergies



For more information on EFI, visit www.efi.int

Or contact the EFI Secretariat:

Torikatu 34,80100 Joensuu

Finland

Tel: + 358 10 773 4300

E-mail: efisec@efi.int



Thank you for your attention!